







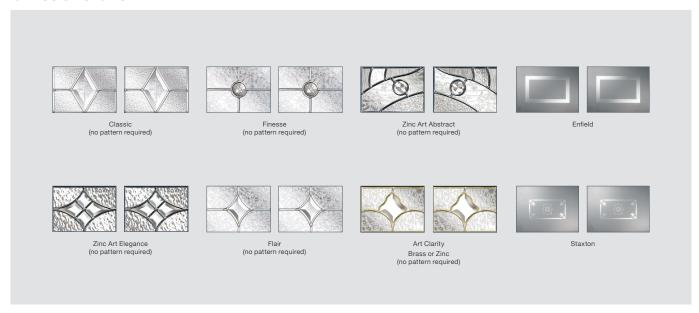








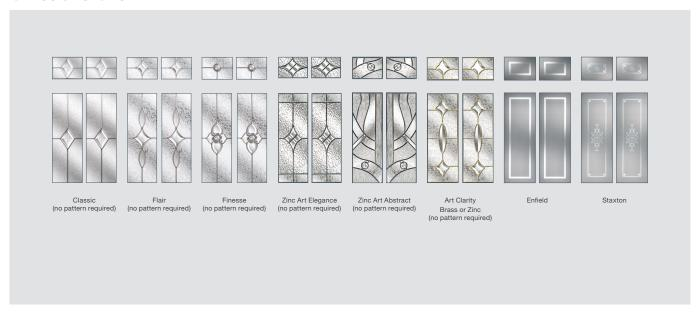
GLASS DESIGNS








GLASS DESIGNS







GLASS DESIGNS

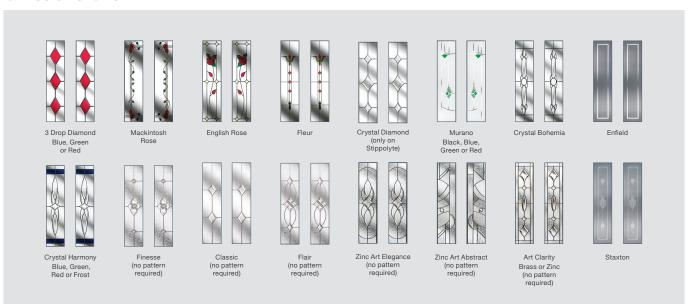


See Page 59 for larger photos of our Glass Patterns See Pages 62 and 63 for all available Hardware





GLASS DESIGNS



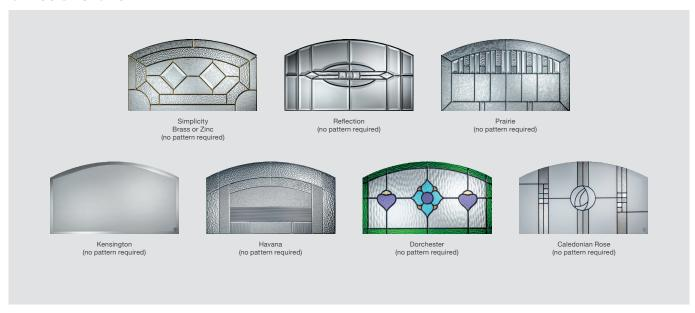
See Page 59 for all available Glass Patterns / Backing Glass See Pages 62 and 63 for all available Hardware

Please note: All hardware shown is for illustration purposes only.





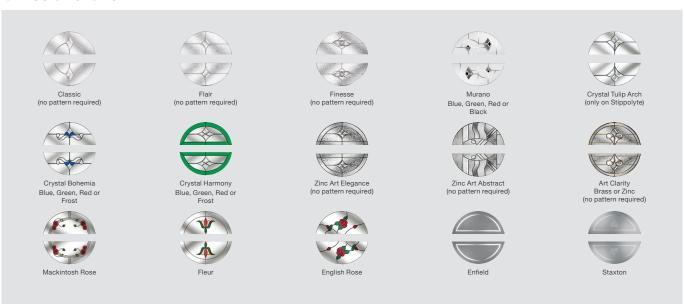
GLASS DESIGNS







GLASS DESIGNS




See Page 59 for all available Glass Patterns / Backing Glass See Pages 62 and 63 for all available Hardware

 $\textbf{Please note:} \ \textbf{All hardware shown is for illustration purposes only.}$





GLASS DESIGNS








GLASS DESIGNS



See Page 59 for all available Glass Patterns / Backing Glass See Pages 62 and 63 for all available Hardware

 $\textbf{Please note:} \ \textbf{All hardware shown is for illustration purposes only.}$





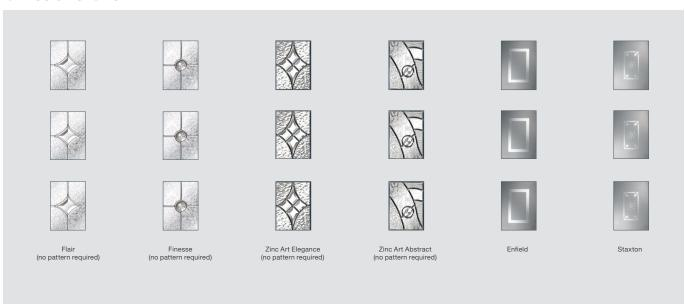
GLASS DESIGNS







GLASS DESIGNS



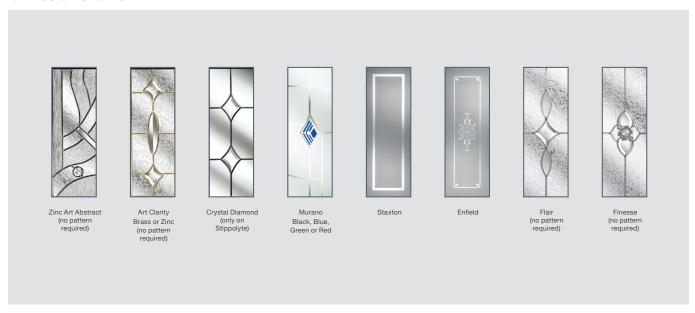
See Page 59 for all available Glass Patterns / Backing Glass See Pages 62 and 63 for all available Hardware

Please note: All hardware shown is for illustration purposes only.





GLASS DESIGNS

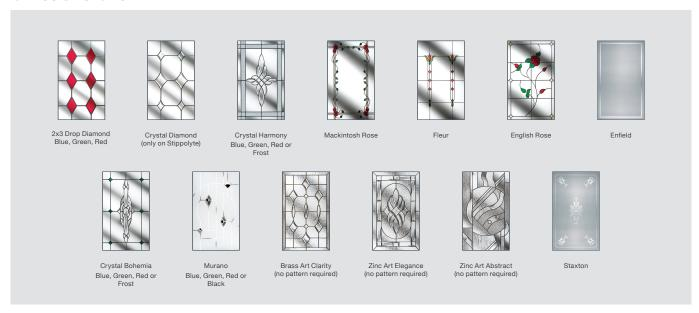


See Page 59 for larger photos of our Glass Patterns See Pages 62 and 63 for all available Hardware





GLASS DESIGNS



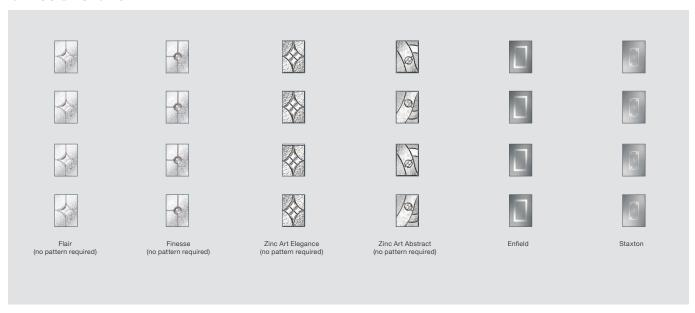
See Page 59 for all available Glass Patterns / Backing Glass See Pages 62 and 63 for all available Hardware

 $\label{please note: All hardware shown is for illustration purposes only. \\$






GLASS DESIGNS







GLASS DESIGNS



See Page 59 for all available Glass Patterns / Backing Glass See Pages 62 and 63 for all available Hardware

Please note: All hardware shown is for illustration purposes only.





GLASS DESIGNS









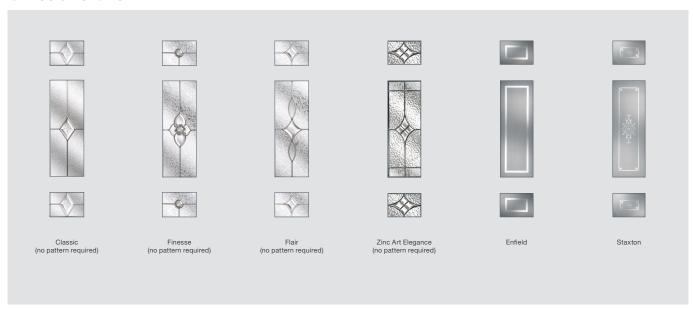


Please note: All hardware shown is for illustration purposes only.






GLASS DESIGNS








GLASS DESIGNS







GLASS DESIGNS



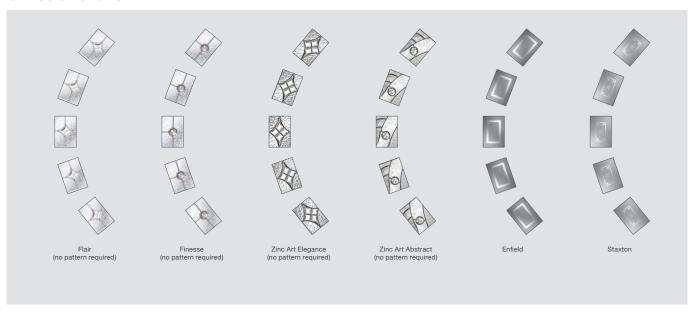
See Page 59 for all available Glass Patterns / Backing Glass See Pages 62 and 63 for all available Hardware

Please note: All hardware shown is for illustration purposes only.





GLASS DESIGNS











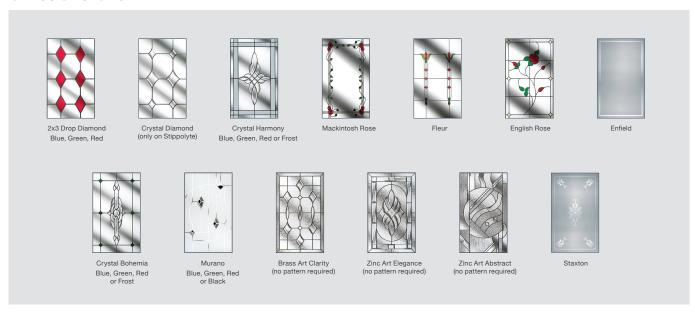
See Pages 62 and 63 for all available Hardware

Please note: All hardware shown is for illustration purposes only.





GLASS DESIGNS



See Page 59 for all available Glass Patterns / Backing Glass See Pages 62 and 63 for all available Hardware

Please note: All hardware shown is for illustration purposes only.





GLASS DESIGNS

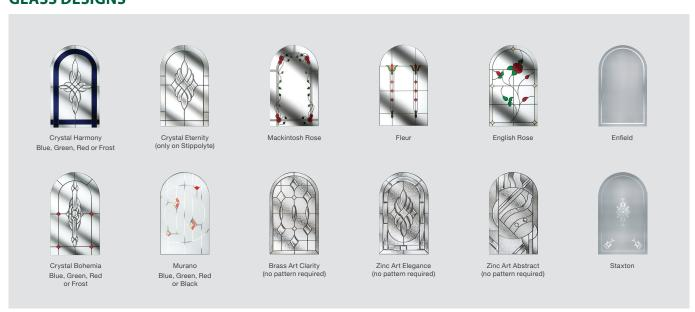


See Page 59 for larger photos of our Glass Patterns See Pages 62 and 63 for all available Hardware





GLASS DESIGNS



See Page 59 for all available Glass Patterns / Backing Glass See Pages 62 and 63 for all available Hardware

Please note: All hardware shown is for illustration purposes only.






GLASS PATTERNS



See Page 59 for larger photos of our Glass Patterns See Pages 62 and 63 for all available Hardware

Glass Patterns / Backing Glass



The Signature Collection Composite Doors

Your front door is the face of your property. It's the first thing you see when you arrive home in the evening, the last thing you see when you leave in the morning and the sight that welcomes your visitors setting their first impression.

- 10 Years Mechanical Warranty on:
 - Door Locks
 - Cylinders
 - · Door Handles
 - Composite Door Hinges
- Lifetime Coating Warranty on:
 - Marine Grade Stainless Steel Gold and Chrome Door Handles
 - Marine Grade Stainless Steel Gold and Chrome Letter Plates

Window Systems terms and conditions of sale.

Anteak

Agate Grey

Silver Grey

All warranties are subject to approval and in conjunction with Pearl

- 10 Years Profile Warranty
- Available from an entry level "C" Rated to an "A+" Energy rating
- Secured by Design upgrade available on request
- Full colour range
- Maximum size 1000mm x 2100mm (overall size subject to design)

PERFECT COMBINATION

Composite Doors are made from a variety of materials, including uPVC, wood, insulating foam and glass reinforced plastic (GRP). This combination of materials results in a very strong and secure door. The Signature Collection composite doors have a high resistance to weathering and don't react to seasonal changes like a singular material door would. The insulation foam core provides a higher thermal resistance than timber doors. The Signature Collection composite doors are designed with an attractive woodgrain appearance but, because of the materials used, they won't fade or discolour – and neither will they need painting, and don't warp in damp conditions.

STRONG AND SECURE


Whether your home is a rural retreat or on a busy main road, a The Signature Collection composite door guarantees low maintenance with secure and enduring performance. If you are seeking to replace an existing door or add some character to your property, The Signature Collection is sure to have a solution. The Signature Collection composite doors are not only aesthetically pleasing and lead-free but have been designed with security in mind.

WIDE CHOICE OF COLOURS

Composite doors are available in a wide range of colour options to give your home a stunning appearance. Colour options for both the door and the frame include White, Cream, Rosewood, Light Oak, and Irish Oak, as well as Grey, Black and Chartwell Green.

Dark Red

Dark Green



Colours marked * are from our standard collection in featured profile, all other colours are subject to price and availability on application. Please note: colours are for illustration purposes, for an exact example please ask your sales representative for a Renolit swatch sample. Choose from a wide variety of colour options including: White, Rosewood, Cream, Light Oak, Chartwell Green, Grey and classic Ebony Black. The Signature Collection products are also offered in a wide choice of bespoke colours, please see Renolit foil book, (subject to availability and price on application only). Please note: Ebony Black both sides patios and bi-folds are subject to lead time.

Grey

Basalt Grey

Oregon

Colour Guide

DOOR COLOURS



COLOUR BOTH SIDES



FRAME COLOURS



Door Hardware

We offer our fully suited range of door hardware. It consist of high quality door handles, letterplates, door numerals and door knockers in different finishes. We also offer Kitemarked euro cylinders and Fullex multipoint locks.





Door Knockers available with or without Spyhole Viewer



12345

Door Numerals and Letters

6789ABC



1* Kitemarked Cylinders



10" Letterplates



12" Doormaster Letterplates



12" Framemaster Letterplates



12" Slimline Letterplates



3* Kitemarked Kinetica Cylinders



TS003 High Security Door Chains



Fullex Multipoint Locks





Pull Handles

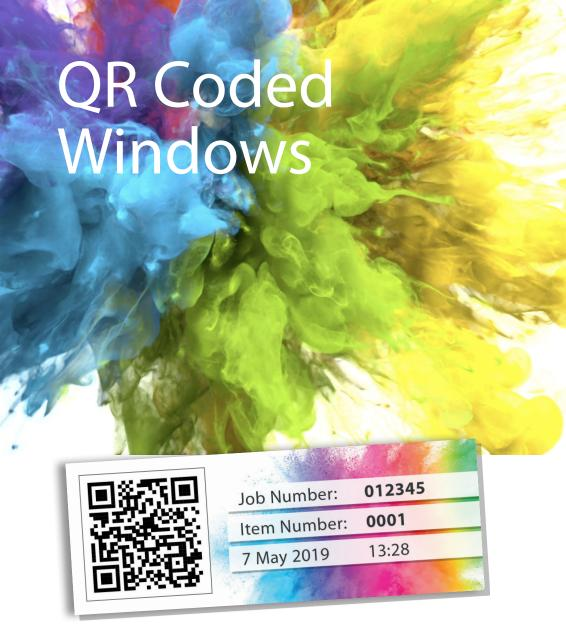
Each pull handle is made from 1.5mm thick 316 grade stainless steel, and made it part of the Nanocoast range. The Nanocoast range of products are specifically designed for areas which are within a 25 mile radius of the coast, or within 5 miles of highly populated industrial areas. Each pull handle has been salt spray tested to ASTM B117 for 2,000 hours, and comes with an industry first LIFETIME coating guarantee, as the pull handle will not pit, rust or corrode no matter what environments you put them in!












For full traceability including CE Markings, Product Data Links, Servicing Information and Warranty Documentation. All documents are available in "The Cloud via your QR Code."

OUR FULL PRODUCT RANGE

- · Casement Windows
- Flush Sash Windows
- Bi-Fold Windows
- Tilt and Turn Windows
- · French Windows
- Bow and Bay Windows
- · French Doors
- Composite Doors
- · Residential Doors
- · Stable Doors
- · Standard Bi-Fold Doors
- ModLok™ Bi-Folding Doors
- ModLok™ Patio Doors
- · Alumina Bi-Fold Doors
- · Conservatory Roofs
- Elevate Lanterns



BENEFITS TO THE INSTALLER & HOMEOWNER

- ✓ Through your QR Code you can obtain instant glass sizes, the job number and your item number.
- ✓ You can also obtain the size of the window which is a very handy tool for future reference (for example: when referencing the manufacturers work sheet which shows the hinge size and other hardware).
- ✓ Your QR Code allows you to look up the lock mech size and the sash size.
- ✓ The WER Rating Certificate is available through your QR Code.
- ✓ If the Warranty Card has been completed, this can also be found in the same location as all other information.
- ✓ The Product Guide and Composite Door Guide can be accessed via your QR Code, which is ideal if the customer wants anything replacing in the future.
- ✓ The Homeowners Guide which tells the customer how to look after the products without harming their warranty, is also available through the QR Code.
- As well as all of the other information, you can also access several videos on how to install the products, with links directly through to The Signature Collection website.

For the first time in the UK your windows and doors have a full VIN number and service record, for full traceability.









To scan a QR code on your iPhone, all you have to do is open the Camera app and point your phone at the QR code. Make sure the QR code is inside the box on your screen, and then tap the pop-up banner or the yellow QR code icon in the bottom-right corner.

Open the Camera app on your iPhone. You can quickly open the camera app by swiping left from the lock screen or you can swipe down from the middle of your home screen and type "Camera" into the search bar at the top of your screen.

Point your iPhone at the QR code to scan it. You don't have to fill the entire screen, but make sure that you can see all four corners of the QR code in the app. Once you correctly scan the QR code, a pop-up banner will appear above it, and you will also see a yellow QR code icon appear in the bottom right corner.

Tap the pop-up banner or the QR icon in the bottom right hand corner of the app. This will immediately send you to the website, open the app, or perform another action, so make sure you know what the banner does before tapping on it.









If you don't see the banner or QR icon, make sure that you have the Scan QR Codes feature enabled. You can do this by going to Settings > Camera and tapping the slider next to Scan QR Codes. You will know it is turned on when it is green.

If you still don't see the pop-up banner or QR code icon, take a picture of the QR code and open it in the Photos app. Then tap the Live Text icon that looks like three lines in a box in the bottom-right corner. Finally, tap the QR code, and then the pop-up banner should appear.

